



## IT'S NOT JUST A WINDOW, IT'S PEACE OF MIND

For over 115 years, people have relied on Andersen. With over 100 million windows installed, no other windows are in more homes than the Andersen® 400 Series. With its innovative blend of craftsmanship and style, Andersen products rate #1 in quality and performance.



Learn more at andersenwindows.com/400series

\*2020 Andersen brand surveys of U.S. contractors, builders and architects.

\*Andersen\* and all other marks where denoted are trademarks of Andersen Corporation. ©2021 Andersen Corporation. All rights reserved.

Wisconsin Building Supply and Andersen Why choose anyone else?



Wisconsin Building Supply 6368 Lake Rd Windsor WI 53598 (608) 846-5445 www.wibuildingsupply.com

# Specializing in Geothermal Closed Loop Systems

Leave the dirty work to us, call us today!



From small residential to large scale commercial, if your project needs a horizontal trench, vertical, pond, or directionally bored loop we have the experience, equipment, and proven know-how to get the loop system installed and transferring the earth's heat the **right way**.

(920) 326-2050 • www.goloopwi.com

#### www.birrenkottsurveying.com



Chris Casson

608.837.7463

P.O. Box 237 1677 N. Bristol Street Sun Prairie, WI 53590

ccasson@birrenkottsurveying.com

# GENERATIONS

A trusted partner to manage your title and construction disbursement needs.

#### Robb Kahl

President rkahl@generationstitle.com

#### **Stephanie Brassington**

Manager sbrassington@generationstitle.com

950 John Nolen Drive, Suite 185 Madison, WI 53713

(608) 661-0823

# MABA UPCOMING EVENTS

QUARTERLY MEMBERSHIP MEETING

JANUARY 17, 2024: 3-5PM





LOCATION: The Lone Girl (Waunakee)

# **BUILD & REMODEL EXPO** EXHIBIT >> PRESENT >> SPONSOR



SATURDAY, JANUARY 27 | 9AM-6PM SUNDAY, JANUARY 28 | 10AM-4PM MADISON MARRIOTT WEST



# 

FEBRUARY 7TH - 5PM TO 8PM

\$25/PERSON

LOCATION: MADISON AXE 2427 S. STOUGTON ROAD



**INDUSTRY CONFERENCE** 

WOMEN IN THE CONSTRUCTION

MARCH 5, 2024

THE INGLESIDE HOTEL - PEWAUKEE

**SPONSORED BY** 



EARLY REGISTRATION RATES THROUGH JANUARY 31

#### **JANUARY 2024**

 Sun
 Mon
 Tue
 Wed
 Thu
 Fri
 Sat

 1
 2
 3
 4
 5
 6

 7
 8
 9
 10
 11
 12
 13

 14
 15
 16
 17
 18
 19
 20

 21
 22
 23
 24
 25
 26
 27

 28
 29
 30
 31

#### FEBRUARY 2024

Sun	Mon	Tue	Wed	Thu	Fri	Sat
				1	12/	3
4	5	6	7	8	9	10
11	12	13	14	15	16	17
18	19	20	21	22	23	24
25	26	27	28	29		

#### **MARCH 2024**

Sun	Mon	Tue	Wed	Thu	Fri	Sat
						2
3	4	5	6	7	8	9
10	11	12	13	14	15	16
17	18	19	20	21	22	23
24	25	26	27	28	29	30
31						

#### **APRIL 2024**

Sun	Mon	Tue	Wed	Thu	Fri	Sat
	1	2	3	4	5	6
7	8	9	10	11	12	13
14	15	16	17	18	19	20
21	22	23	24	25	26	27
28	29	30				

#### **MAY 2024**

Sun	Mon	Tue	Wed	Thu	Fri	Sat
			1	2	3	4
5	6	7	8	9	10	11
12	13	14	175	16	17	18
19	20	21	22	23	24	25
26	27	28	29	30	31	

#### **JUNE 2024**

Sun	Mon	Tue	Wed	Thu	Fri	Sat
						1
2	3	4	5	6	7	8
9	10	11	12	13	14	15
16	17	18	19	20	21	22
23	24	25	26	27	28	29
30						



# MADISON AREA BUILDERS ASSOCIATION 2024 EVENT CALENDAR

#### **JANUARY**

17 - Quarterly Membership Meeting 27-28 - Build & Remodel Expo

#### **FEBRUARY**

2 - WBA Member Meeting & Installation 7 - NEW Axe Throwing 27-29 - International Builders Show

#### **MARCH**

5 - Women in Construction Conference 21 - March Madness

#### **APRIL**

10 - Quarterly Membership Meeting 25 - Sporting Clays

#### **MAY**

2 - Cinco (Dos) de Mayo Happy Hour 15 - Career Day at Parade of Homes 22 - Brew, Brats & Builders

#### JUNE

13 - PARADE OF HOMES Preview Party 14-23 - Spring PARADE OF HOMES 19 - WBA Celebration of Housing 20 - WB Foundation Golf Outing

#### JULY

22 - MABA Foundation Golf Outing 31 - Quarterly Membership Meeting

#### **AUGUST**

14 - MABA Happy Hour 28 - MABA Happy Hour

#### **SEPTEMBER**

11 - Golf Outing 25 - Silent Auction & Mayor's Club

#### **OCTOBER**

Week of 2nd - Fall Career Day 11-13 & 18-20 - ₩PARADE OF HOMES TBD - Fall Sporting Clays

#### **NOVEMBER**

13 - Annual Membership Meeting

#### **DECEMBER**

5 - Holiday Party

VISIT MEMBER.MABA.ORG/EVENTS/CALENDAR FOR MORE EVENT DETAILS

#### **JULY 2024**

Sun	Mon	Tue	Wed	Thu	Fri	Sat
	1	2	3	4	5	6
7	8	9	10	11	12	13
14	15	16	17	18	19	20
21	22	23	24	25	26	27
28	29	30	31			

#### AUGUST 2024

Sun	Mon	Tue	Wed	Thu	Fri	Sat
				1	2	3
4	5	6	7	8	9	10
11	12	13	14	15	16	17
18	19	20	21	22	23	24
25	26	27	28	29	30	31

#### SEPTEMBER 2024

Sun	Mon	Tue	Wed	Thu	Fri	Sat
1	2	3	4	5	6	7
8	9	10	m	12	13	14
15	16	17	18	19	20	21
22	23	24	25	26	27	28
29	30					

#### OCTOBER 2024

Sun	Mon	Tue	Wed	Thu	Fri	Sat
		1	2	3	4	5
6	7	8	9	10	III	12
13	14	15	16	17	18	19
20	21	22	23	24	25	26
27	28	29	30	31		

#### **NOVEMBER 2024**

Sun	Mon	Tue	Wed	Thu	Fri	Sat
					1	2
3	4	5	6	7	8	9
10	11	12	13	14	15	16
17	18	19	20	21	22	23
24	25	26	27	28	29	30

#### **DECEMBER 2024**

Sun	Mon	Tue	Wed	Thu	Fri	Sat
1	2	3	4	[5]	6	7
8	9	10	11	12	13	14
15	16	17	18	19	20	21
22	23	24	25	26	27	28
29	30	31				



#### **PLATINUM SPONSORS**

#### **AXLEY**ATTORNEYS











#### **GOLD SPONSORS**







#### 2023 BOARD OF DIRECTORS

#### **OFFICERS:**

PRESIDENT

Joe Crary

Crary Construction, Inc.

PRESIDENT-ELECT

Shaun Scullion

Scullion Builders, LLC

FIRST VICE PRESIDENT

Andy Blakey

Elite A/V & Automation

TREASURER

Keith Batenhorst

**Drexel Building Supply** 

**SECRETARY** 

Ken Nelson

Victory Homes of Wisconsin, Inc.

IMMEDIATE PAST PRESIDENT

Brad Burrs

Urso Builders, LLC

#### **DIRECTORS:**

Heather Beal Jamie Schoenemann Dwelling Masters, LLC Builders First Source

Ed Hoksbergen Paul Simon

Encore Homes Michael F. Simon Builders

Dawn McIntosh Mike Thole

CLE Consulting, LLC Sierra Concepts, LLC

Patricia Schafer Crystal Welsh

Stagecoach Plumbing Coyle Carpet One

#### **EXECUTIVE DIRECTOR:**

Chad Lawler

#### **OPERATIONS MANAGER:**

Lisa Kratz

DECEMBER 2023



#### **BUILT TO BE LOCAL**

FROM THE HIGHEST QUALITY BUILDING MATERIALS AND PRODUCTS TO THE NO NONSENSE SERVICE WE'VE BROUGHT TO OUR MADISON AREA BUILDERS SINCE 1897. BUILD IT BETTER. BUILD IT LOCAL. WITH FREE LOCAL DELIVERY ON PROJECT BUILDING MATERIALS.

CHASE
LUMBER

A Buffert FAMILY COMPANY

SUN PRAIRIE, McFARLAND, DeFOREST —

CHASELUMBER.COM



# 2023 MABA AWARDS WINNERS

Congratulations to the 2023 MABA Awards Winners!
MABA thanks everyone who served the Association throughout this past year!



JOE CRARY
Crary Construction
Builder of the Year



KEITH BATENHORST
Drexel Building Supply
Associate of the Year

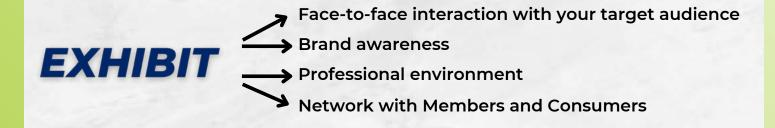


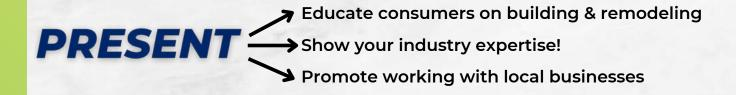
MARNE RENN
IncredibleBank
Volunteer of the Year

# EXPOSE YOURSELF! BUILD & REMODEL EXPO

January 27-28, 2024 Marriot Madison West









HURRY! BEFORE WE SELL OUT!
BUILDREMODELEXPO.COM

DECEMBER 2023





DISCLAIMER: The Right Angle is the official newsletter of the Madison Area Builders Association. The Madison Area Builders Association is a non-profit trade organization dedicated to promoting a positive business environment by uniting, serving, and representing all aspects of the building industry.

The Right Angle is published seven times per year. Notice of local, state, and national programs/events is

a service to Association members. Such notices do not indicate Association endorsement or sponsorship unless specifically noted. The acceptance of advertising in The Right Angle does not indicate approval or endorsement of the advertiser or the advertiser's product by Association. Madison Area Builders Association makes no warranties and assumes no responsibility for completeness of the information contained herein.





#### Buy. Build. Renovate. Refinance.

Whatever your project, Great Midwest Bank makes the loan process a stress-free experience.

#### Local & Experienced Loan Officers



#### **Cindy Mack** | (608) 827-5152

cindy.mack@greatmidwestbank.com NMLS# 500031 | MADISON

greatmidwestbank.com • Apply Online



#### **Flexible Financing Options**

- Purchase and Refinance Loans
- Home Construction Loans
- Home Renovation
- Bridge Loans
- Home Equity/Lines of Credit

#### **GMB Advantages**

- Competitive Rates and Fees
- Fast Pre-Approvals
- Local Servicing
- Local Underwriting/Approvals
- Local Appraisal Partners

RIGHT ANGLE



# MABA ANNUAL MEETING

November 15 at State Street Brats

With Special Presentation by Greater Madison Chamber of Commerce
And updates from MABA, Wisconsin Builders Association, and
National Association of Home Builders

THANK YOU TO EVERYONE WHO ATTENDED!











Wisconsin
BUILDING SUPPLY
Andersen





LO RIGHT ANGLE



## THEIR STYLE our expertise

With our design-driven collection of finishes and expert team of interior designers, project managers, schedulers, installers and service coordinators, FLOOR360 brings your clients' dreams to life. In fact, we install more floors in more new construction Wisconsin homes than anyone else. Call or visit **floor360.com** to begin your hassle-free experience and schedule a showroom appointment today. *Proud sponsor of Design for a Difference*.





5117 VERONA RD | 608 274.2500 | FLOOR360.COM

#### LICENSED PLUMBERS PROTECT THE HEALTH OF THE NATION

Use your hands and mind in a skilled, globally recognized profession, knowing your work will last a lifetime.



Plumbers Union Local 75 2102 E Springs Drive Madison, WI 53704 608.222.1650

# Plumbers Union Local 75



Plumbers Local 75 works hard for our members, meeting challenges head on to provide fair wages and benefits, safe working conditions and protecting the health of the public, all while continuing to uphold our reputation as masters of our craft.





Interested in apprenticeship? Visit our website for more information: www.plumbers75.com, or call us: 608.222.1650

# MTD Marketing Services LLC ® Single Family and Duplex Permits Issued Municipality Report

#### 2023 Dane County November YTD Comparison

Municipality	2023 Total	2022 Total	2023 Starts	2022 Starts	2023 Avg. Value	2022 Avg. Value	2023 Avg. Sq Ft	2022 Avg. Sq Ft
Albion (T)	\$2,948,000	\$1,735,000	7	5	\$421,143	\$347,000	2,771	2,536
Berry (T)	\$1,519,000	\$2,800,000	3	5	\$506,333	\$560,000	2,494	3,605
Black Earth (T)	\$855,000	\$1,104,000	2	2	\$427,500	\$552,000	2,550	3,975
Blue Mounds (T)	\$3,696,000	\$1,050,000	8	2	\$462,000	\$525,000	2,850	3,775
Bristol (T)	\$10,292,000	\$12,415,000	13	20	\$791,692	\$620,750	3,725	3,642
Burke (T)	\$1,323,000	\$350,000	2	1	\$661,500	\$350,000	3,850	2,550
Cottage Grove	\$17,538,000	\$13,825,000	40	28	\$438,450	\$493,750	2,727	2,832
Cottage Grove (T)	\$3,373,000	\$3,358,000	6	6	\$562,167	\$559,667	3,613	4,092
Cross Plains	\$12,910,000	\$10,557,000	26	23	\$496,538	\$459,000	2,379	2,363
Cross Plains (T)	\$7,703,000	\$3,125,000	6	5	\$1,283,833	\$625,000	6,047	3,540
Dane	\$287,000	\$1,520,000	1	3	\$287,000	\$506,667	1,604	2,474
Dane (T)	\$2,937,000	\$2,380,000	7	4	\$419,571	\$595,000	2,489	3,809
Deerfield (T)	\$670,000	\$1,204,000	2	2	\$335,000	\$602,000	2,450	4,175
DeForest	\$31,117,000	\$20,951,000	70	38	\$444,529	\$551,342	2,490	3,610
Dunkirk (T)	\$600,000	\$800,000	1	2	\$600,000	\$400,000	3,550	2,725
Dunn (T)	\$8,257,000	\$5,457,000	9	7	\$917,444	\$779,571	4,317	4,837
Fitchburg	\$46,566,000	\$44,908,000	107	119	\$435,196	\$377,378	2,818	2,266
Madison	\$118,182,000	\$102,193,000	298	248	\$396,584	\$412,069	2,238	2,398
Mazomanie (T)	\$3,133,000	\$2,000,000	6	4	\$522,167	\$500,000	3,492	3,213
McFarland	\$6,892,000	\$12,635,000	18	27	\$382,889	\$467,963	1,967	2,329
Medina (T)	\$2,685,000	\$890,000	4	2	\$671,250	\$445,000	3,525	3,175
Middleton	\$570,000	\$3,493,000	2	5	\$285,000	\$698,600	1,847	3,488
Middleton (T)	\$18,499,000	\$38,016,000	18	41	\$1,027,722	\$927,220	5,613	5,311
Montrose (T)	\$425,000	\$1,150,000	1	2	\$425,000	\$575,000	2,850	4,700
Mount Horeb	\$12,540,000	\$14,824,000	30	33	\$418,000	\$449,212	2,305	2,651
Oregon	\$32,846,900	\$28,543,000	68	62	\$483,043	\$460,371	2,717	2,572

12 RIGHT ANGLE

2023 Total	2022 Total	2023 Starts	2022 Starts	2023 Avg. Value	2022 Avg. Value	2023 Avg. Sq Ft	2022 Avg. Sq Ft
\$1,985,000	\$6,444,000	3	7	\$661,667	\$920,571	4,353	5,176
\$1,035,000	\$2,450,000	2	4	\$517,500	\$612,500	3,075	3,888
\$2,651,000	\$5,320,000	2	8	\$1,325,500	\$665,000	7,350	3,901
\$1,471,000	\$2,143,000	2	4	\$735,500	\$535,750	4,355	3,963
\$3,240,000	\$2,155,000	5	2	\$648,000	\$1,077,500	3,736	5,625
\$750,000	\$4,589,000	1	7	\$750,000	\$655,571	4,550	4,450
\$4,147,000	\$4,617,000	6	5	\$691,167	\$923,400	4,043	5,830
\$399,000	\$2,399,000	1	3	\$399,000	\$799,667	2,850	4,383
\$22,953,000	\$15,328,000	58	47	\$395,741	\$326,128	2,681	2,335
\$40,185,000	\$41,412,000	89	106	\$451,517	\$390,679	2,849	2,554
\$1,839,000	\$1,100,000	4	2	\$459,750	\$550,000	2,838	3,425
\$4,287,000	\$6,354,500	6	6	\$714,500	\$1,059,083	4,463	5,325
\$26,637,000	\$22,433,000	60	53	\$443,950	\$423,264	2,563	2,067
\$17,354,000	\$16,271,000	17	18	\$1,020,824	\$903,944	5,418	5,331
\$1,756,000	\$2,812,000	3	4	\$585,333	\$703,000	3,562	4,263
\$54,994,000	\$42,094,000	95	88	\$578,884	\$478,341	2,909	2,535
\$14,184,000	\$37,022,090	18	48	\$788,000	\$771,294	3,659	3,457
\$33,193,000	\$34,584,000	62	64	\$535,371	\$540,375	2,626	2,751
	\$1,985,000 \$1,035,000 \$2,651,000 \$1,471,000 \$3,240,000 \$750,000 \$4,147,000 \$399,000 \$22,953,000 \$40,185,000 \$1,839,000 \$1,839,000 \$1,756,000 \$17,354,000 \$17,354,000 \$1,756,000 \$54,994,000	Total         Total           \$1,985,000         \$6,444,000           \$1,035,000         \$2,450,000           \$2,651,000         \$5,320,000           \$1,471,000         \$2,143,000           \$3,240,000         \$2,155,000           \$750,000         \$4,589,000           \$4,147,000         \$4,617,000           \$399,000         \$2,399,000           \$22,953,000         \$15,328,000           \$40,185,000         \$41,412,000           \$1,839,000         \$1,100,000           \$4,287,000         \$6,354,500           \$26,637,000         \$22,433,000           \$17,354,000         \$16,271,000           \$1,756,000         \$2,812,000           \$54,994,000         \$42,094,000           \$14,184,000         \$37,022,090	Total         Total         Starts           \$1,985,000         \$6,444,000         3           \$1,035,000         \$2,450,000         2           \$2,651,000         \$5,320,000         2           \$1,471,000         \$2,143,000         2           \$3,240,000         \$2,155,000         5           \$750,000         \$4,589,000         1           \$4,147,000         \$4,617,000         6           \$399,000         \$2,399,000         1           \$22,953,000         \$15,328,000         58           \$40,185,000         \$41,412,000         89           \$1,839,000         \$1,100,000         4           \$4,287,000         \$6,354,500         6           \$26,637,000         \$22,433,000         60           \$17,354,000         \$16,271,000         17           \$1,756,000         \$2,812,000         3           \$54,994,000         \$42,094,000         95           \$14,184,000         \$37,022,090         18	Total         Total         Starts         Starts           \$1,985,000         \$6,444,000         3         7           \$1,035,000         \$2,450,000         2         4           \$2,651,000         \$5,320,000         2         8           \$1,471,000         \$2,143,000         2         4           \$3,240,000         \$2,155,000         5         2           \$750,000         \$4,589,000         1         7           \$4,147,000         \$4,617,000         6         5           \$399,000         \$2,399,000         1         3           \$22,953,000         \$15,328,000         58         47           \$40,185,000         \$41,412,000         89         106           \$1,839,000         \$1,100,000         4         2           \$4,287,000         \$6,354,500         6         6           \$26,637,000         \$22,433,000         60         53           \$17,354,000         \$16,271,000         17         18           \$1,756,000         \$2,812,000         3         4           \$54,994,000         \$42,094,000         95         88           \$14,184,000         \$37,022,090         18         48	Total         Total         Starts         Avg. Value           \$1,985,000         \$6,444,000         3         7         \$661,667           \$1,035,000         \$2,450,000         2         4         \$517,500           \$2,651,000         \$5,320,000         2         8         \$1,325,500           \$1,471,000         \$2,143,000         2         4         \$735,500           \$3,240,000         \$2,155,000         5         2         \$648,000           \$750,000         \$4,589,000         1         7         \$750,000           \$4,147,000         \$4,617,000         6         5         \$691,167           \$399,000         \$2,399,000         1         3         \$399,000           \$22,953,000         \$15,328,000         58         47         \$395,741           \$40,185,000         \$41,412,000         89         106         \$451,517           \$1,839,000         \$1,100,000         4         2         \$459,750           \$4,287,000         \$6,354,500         6         6         \$714,500           \$17,354,000         \$16,271,000         17         18         \$1,020,824           \$1,756,000         \$2,812,000         3         4	Total         Total         Starts         Starts         Avg. Value         Avg. Value           \$1,985,000         \$6,444,000         3         7         \$661,667         \$920,571           \$1,035,000         \$2,450,000         2         4         \$517,500         \$612,500           \$2,651,000         \$5,320,000         2         8         \$1,325,500         \$665,000           \$1,471,000         \$2,143,000         2         4         \$735,500         \$535,750           \$3,240,000         \$2,155,000         5         2         \$648,000         \$1,077,500           \$750,000         \$4,589,000         1         7         \$750,000         \$655,571           \$4,147,000         \$4,617,000         6         5         \$691,167         \$923,400           \$399,000         \$2,399,000         1         3         \$399,000         \$799,667           \$22,953,000         \$15,328,000         58         47         \$395,741         \$326,128           \$40,185,000         \$41,412,000         89         106         \$451,517         \$390,679           \$1,839,000         \$1,100,000         4         2         \$459,750         \$550,000           \$4,287,000         \$6	Total         Total         Starts         Starts         Avg. Value         Avg. Value         Avg. Sq Ft           \$1,985,000         \$6,444,000         3         7         \$661,667         \$920,571         4,353           \$1,035,000         \$2,450,000         2         4         \$517,500         \$612,500         3,075           \$2,651,000         \$5,320,000         2         8         \$1,325,500         \$665,000         7,350           \$1,471,000         \$2,143,000         2         4         \$735,500         \$535,750         4,355           \$3,240,000         \$2,155,000         5         2         \$648,000         \$1,077,500         3,736           \$750,000         \$4,589,000         1         7         \$750,000         \$655,571         4,550           \$4,147,000         \$4,617,000         6         5         \$691,167         \$923,400         4,043           \$399,000         \$2,399,000         1         3         \$399,000         \$799,667         2,850           \$22,953,000         \$15,328,000         58         47         \$395,741         \$326,128         2,681           \$40,185,000         \$41,412,000         89         106         \$451,517         \$390,

Year to Year November Comparison				Year to Date Comparison					
YEAR	SUM	COUNT	AVG VALUE	AVG SQ FT	YEAR	SUM	COUNT	AVG VALUE	AVG SQ FT
2013	16,761,000	63	266,047	2,585	2013	277,116,000	1011	274,100	2,591
2014	20,725,000	70	296,071	2,604	2014	289,020,000	970	297,958	2,619
2015	22,026,000	72	305,916	2,554	2015	331,412,000	1075	308,290	2,590
2016	27,922,000	85	328,494	2,673	2016	365,433,669	1131	323,106	2,600
2017	36,844,000	99	372,161	2,869	2017	396,845,465	1167	340,056	2,650
2018	39,113,000	101	387,257	2,825	2018	421,335,000	1181	356,761	2,645
2019	29,910,000	79	378,607	2,614	2019	401,818,774	1113	361,023	2,661
2020	28,967,000	76	381,144	2,527	2020	479,509,720	1206	397,603	2,773
2021	53,372,000	111	480,828	2,949	2021	563,424,000	1246	452,186	2,885
2022	39,600,000	75	528,000	2,831	2022	580,810,590	1172	495,572	2,844
2023	54,587,000	108	505,435	2,792	2023	581,423,900	1189	489,002	2,758

NOVEMBER 2023

# WELCOME BOARD MEMBERS



Introducing the 2024 MABA Board of Directors Electees!

#### THREE BUILDER MEMBERS!



**Molli Babler** Willow Ridge Design Build



**Jim Lampe**Dane Building Concepts



**Ken Nelson** Victory Homes of Wisconsin

#### AND FIVE ASSOCIATE MEMBERS!



**Trish Endres**Gerhard's



**Linda Heipp** Hallmark Building Supplies



**Angie Kieta**LP Building Solutions



**Patricia Schafer** Stagecoach Plumbing



**Brendan Woods**Baer Insurance

#### Madison Area Builders Association

# 2024 BOARD OF DIRECTORS

#### **Executive Board**



President
Shaun Scullion
Scullion Builders



President Elect
Ken Nelson
Victory Homes of Wisconsin



First Vice President
Patricia Schafer
Stagecoach Plumbing



*Treasurer*Jamie Schoenemann
Builders FirstSource



Secretary
Paul Simon
Michael F. Simon Builders



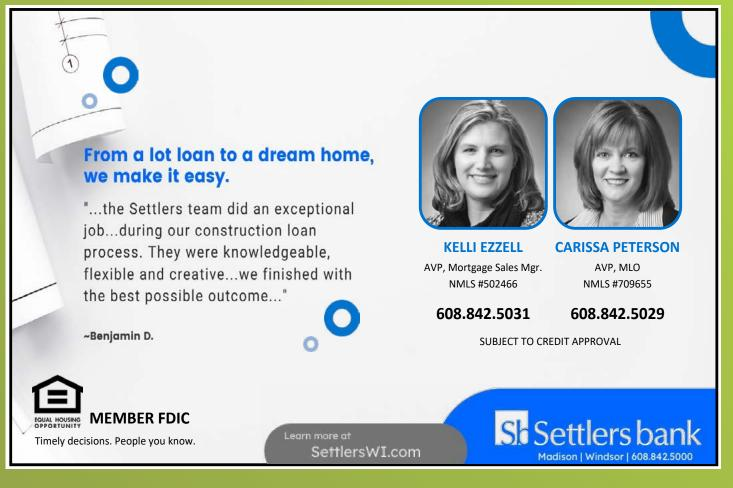
Immediate Past President
Joe Crary
Crary Construction

#### **Directors**

Molly Babler - Willow Design Build
Heather Beal - Dwelling Masters, LLC
Trish Endres - Gerhard's
Linda Heipp - Hallmark Building Supplies
Ed Hoksbergen - Encore Homes
Angie Kieta - LP Building Solutions
Jim Lampe - Dane Building Concepts
Brendan Woods - Baer Insurance

Thank you to outgoing board members Keith Batenhorst, Andy Blakey, Brad Burrs,
Dawn McIntosh, Mike Thole, and Crystal Welsh









## THE WATERPROOFING PROS HOME BUILDERS TRUST MOST

When it comes to building homes, we know how important it is to get the job done right, right on budget, and right on time. We know, because we've been working with home builders, project managers, and contractors for over 40 years, installing the same dependable waterproofing solutions. It's why so many home builders continue to count on us for their waterproofing needs—so they can continue to finish their builds on schedule, under budget, and above expectations.





#### **Construction Loan Experts**



Ready to Dig In?

Local underwriting and decisions from mortgage experts.

Great loan options to fit your needs.

Highly experienced mortgage loan officers anticipate and handle the complexities of your home loan process.



ONE COMMUNITY BANK

Feel Good Building

**₽** FDIC

onecommunity.bank | 608-838-3141

#### PROVEN PARTNERS FOR RESIDENTIAL DEVELOPERS



Civil Engineering | Landscape Architecture Planning | Surveying | Water Resources

VIERBICHER.COM



Chuck Ebbs Fleet & Commercial Specialist (608) 729-6721 chuck.ebbs@zimbrick.com



BUSINESS ELITE

#### **GM Business Elite Dealer**

Whether you have one vehicle or 100 vehicles, we understand how important your fleet is to your bottom line. That's why we offer Extended Service Hours and a Fleet & Commercial Specialist.

#### **Certain Members Save More**

Buy a new Chevrolet, get all the current rebates, plus save an additional \$250 to \$1000 with a MABA, ABC, AGC or NAHB private offer.



1877 West Main Street · Sun Prairie, WI 53590 ZimbrickChevrolet.com · 608-729-6721



1102 Lumbermans Trail, Madison, WI 53716 | **608.710.1941** | Mon - Fri, 7am - 5pm

18 RIGHT ANGLE





#### The Showroom Builders and Their Customers Trust.

for furniture, home appliances, mattresses and home electronics.







visit us online or in-store • www.FurnitureApplianceMart.com - www.AshleyHomeStore.com

2404 W. Beltline Highway, Madison



Floor & Wall Panels | Trusses | Windows & Doors | Interior Finish Products

Proudly Providing Locally-Built Complete Component Building Packages for Over 50 YEARS Let Us Help You Shape Your Customers' Dreams

WINDSORBUILDS.COM • 330 Atlas Ave Madison, WI 53714 • P: 608-241-2185 • e: sales@windsorbuilds.com

# Thank You 2023 Sponsors!

Your strong commitment to the Association enhances our membership engagements throughout the year!

## **Platinum Sponsors**













### **Gold Sponsors**







**Interested in 2024 Sponsorship Packages? Contact Us!**